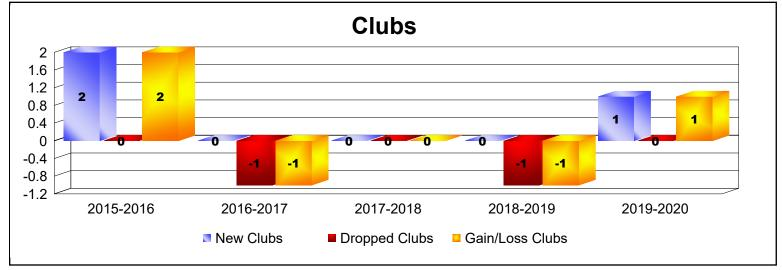
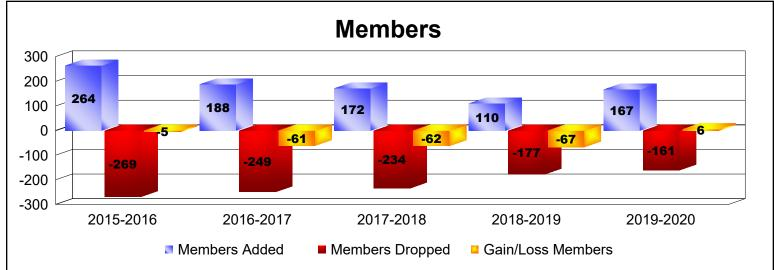
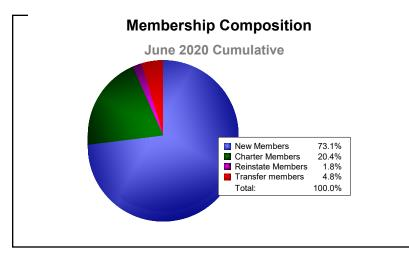
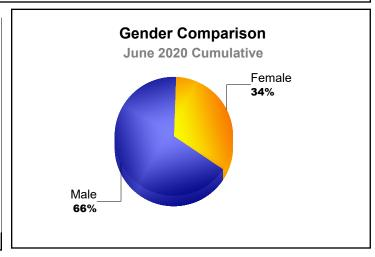
District 201N2 As of June 2020 Cumulative

Year	New Clubs	Dropped Clubs	Gain/ Loss Clubs	New Members	Charter Members	Reinstate Members	Transfer Members	Total Member Added	Total Members Dropped	Gain/ Loss Members
2015-2016	2	0	2	196	54	2	12	264	-269	-5
2016-2017	0	-1	-1	157	9	1	21	188	-249	-61
2017-2018	0	0	0	150	2	4	16	172	-234	-62
2018-2019	0	-1	-1	90	1	9	10	110	-177	-67
2019-2020	1	0	1	122	34	3	8	167	-161	6
Average	1	0	0	143	20	4	13	180	-218	-38









MBR0065 Page 1 of 1 7/7/2020 3:39:39AM